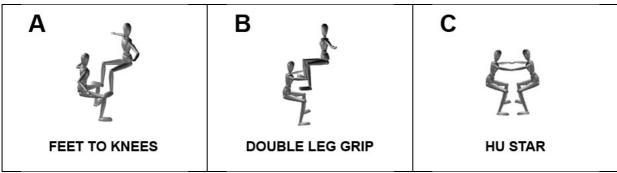
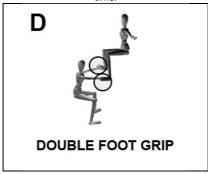
## **RANDOMS**



Both feet must be on knees at the same

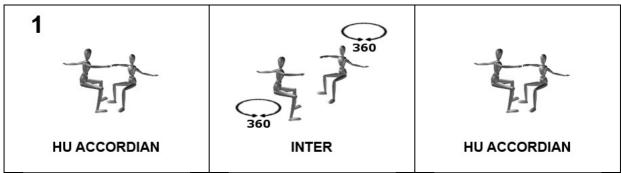
Both grips must be on at the same time.

Both grips must be on at the same time.

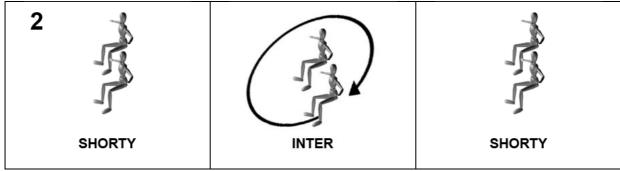


Both grips must be on feet at the same time.

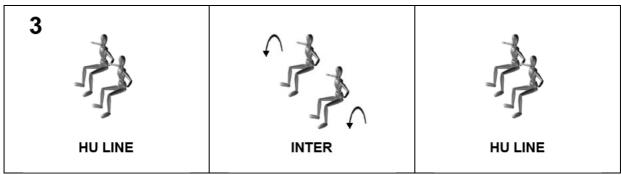
## **BLOCKS**



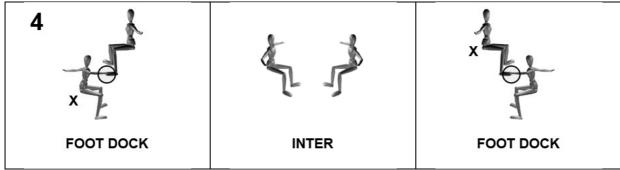
Single left-to-left or right-to-right grip. Separate, both rotate 360, and return to repeat the original formation.



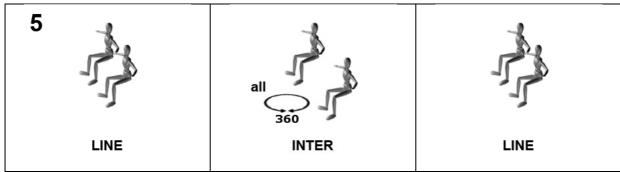
Performer A takes single leg grip on Performer B (right arm to left leg or left arm to right leg)). Release, carve 360 degrees around Performer B & return to repeat the original formation.



Single arm grip (left-to- right or right-to- left). Release, both transition (forward or backward) then return to repeat original formation.



Performer A takes single foot grip on Performer B's opposite foot. Release, then Performer B takes single foot grip on Performer A's opposite foot (this does not need to repeat the left/right choice made in the starting formation).



Single arm grip (left-to- right or right-to- left). Release, both rotate 360 degrees in any direction, then return to repeat original formation.